### SPECIALIZE IN FRP PULTRUSION

www.frpzs.com

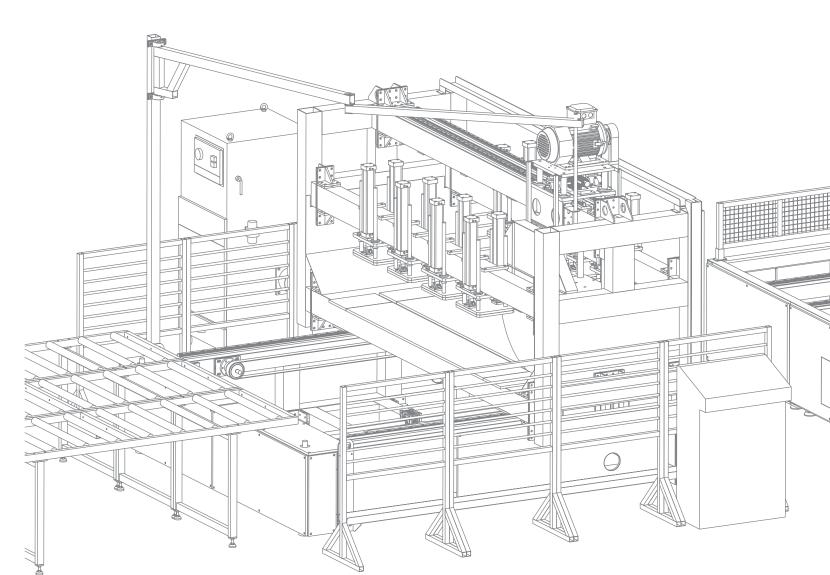
### HENAN ZHONGSHENG COMPOSITE MATERIAL CO., LTD.

FIBERGLASS PULTRUSION EQUIPMENT · MOLD · PROFILE

### HENAN ZHONGSHENG COMPOSITE MATERIAL CO., LTD.

Add: Intersection of West Ring Road and North Ring Road in Muye District, Xinxiang City.

WhatsApp / Tel: +86 153 0373 5673 E-mail: Jessica@frpzs.com Web:www.frpzs.com





### **COMPANY PROFILE**

**18** Year Industry experience **2019** Year Start with

### SPECIALIZE IN FRP PULTRUSION

Years of research and development have led to the discovery of the true value of polymer composites. We focus on every detail and strive for perfection, taking into account all factors related to composites.

With our sincere understanding of composites,

we make machines, molds, profiles, and technologies come to life

Section 486 153 0373 5673

≥ jessica@frpzs.com

🔒 www.frpzs.com

Henan Zhongsheng Composite Material Co., Ltd., located in Xinxiang City, Henan Province, covers an area of 20,000 square meters and has a registered capital of 15 million yuan. It is an innovative company integrating FRP pultruded profiles, machines, molds, and technology.

The main products include FRP pultrusion machine, FRP pultrusion molds, and the production of polyester, epoxy, and polyurethane pultruded profiles. Our products are sold all over the world. With leading technology, excellent products, and quality after-sales service, Zhongsheng has won the praise of all walks of life and has become a high-quality supplier of FRP pultruded profiles worldwide.

"With exquisite, dedicated to FRP pultruded profiles", we have always been committed to providing customers with high-quality pultrusion machine, high-quality FRP molds, and high-performance profiles, as well as providing technical services and technical support for the industry. We are willing to establish extensive contacts with domestic and foreign companies and institutions, and make new contributions to the development of the global FRP industry together!



PAGE COMPANY PROFILE







**S** +86 153 0373 5673

**#** www.frpzs.com

# **COMPANY STRENGTH**

We are always committed to the development and research of pultruded profiles, with advanced production machines, leading processing technology, and strong production capacity, to provide customers with one-of-a-kind solutions.



#### TECHNICAL STRENGTH

Zhongsheng is committed to creating high-quality FRP products. Since its inception, we have placed technical research and development work at the top of our priorities. We have a research team with 18 years of industry experience and a technical production team of 91 people, who can control every detail of our products.

#### PROCESSING STRENGTH

- 8 machining centers, 7 CNC flat grinders, 5 precision milling machines, 2 wire cutting machines, 2 EDM machines, 2 2.5D inspection instruments and other processing machine more than 40.
- 26 pultrusion production lines, with traction from 3 to 50 tons. Can meet the production of different profile products, stable production capacity.









**Profile Workshop** 

PAGE ENTERPRISE STRENGTH



Equipment Workshop





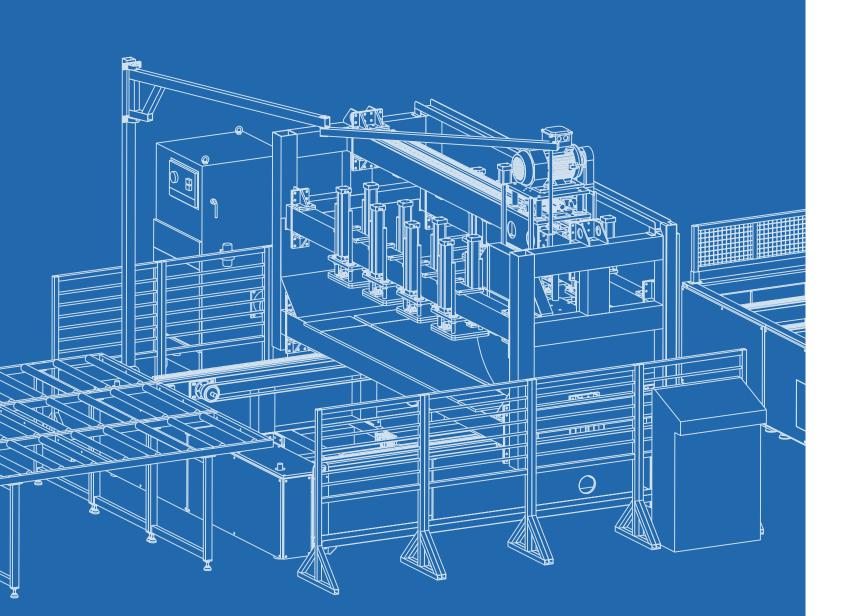


# FRP PULTRUSION MACHINE

Section 2018 € 153 0373 5673

🗹 jessica@frpzs.com

🔒 www.frpzs.com



# **TRACKED PULTRUSION MACHINE**



#### MAIN FEATURES:

- Traction drive adopts frequency conversion control, stable operation, energy saving and electricity saving.
- Traction speed is adjusted by knob, quick and convenient.
- The length and width of the track pressure can be customized according to customer requirements.
- Polyurethane clamping block, Barcol hardness  $\geq$  85, high wear resistance.
- The immersion tank and the forming table can be integrated, with good sealing.

| Model                |                          | ZS-L5A  | ZS-L10A |  |
|----------------------|--------------------------|---------|---------|--|
| Traction             |                          | 50kN    | 100kN   |  |
| Clamping Force       |                          | 70kN    | 150kN   |  |
| Holding Zone         | Length                   | 2500mm  | 3000mm  |  |
|                      | Width                    | 300mm   | 300mm   |  |
|                      | Height                   | 100mm   | 100mm   |  |
| Motor Power          |                          | 3.7     | 5.5     |  |
| Temperature Range    |                          | 0~250°C | 0~250°C |  |
| Temperature Accuracy |                          | ±1°C    | ±1°C    |  |
| Heating Power        |                          | 24kW/6区 | 24kW/6⊠ |  |
| Total Power          |                          | 29kW    | 32kW    |  |
|                      | Length                   | 9000mm  | 10000mm |  |
| External Dimensions  | Width                    | 1400mm  | 1400mm  |  |
|                      | Height(Traction Section) | 1550mm  | 1550mm  |  |
| Overall weight       |                          | 3900kg  | 4200kg  |  |

#### 06

Online chat nov

| Model   |        | XWJ1A          | XWJ2A         | XWJ4A         | XWJ8A        |
|---|--------|----------------|---------------|---------------|--------------|
| Number of simultaneously produced rebars            |        | 1              | 2             | 4             | 8            |
| Diameter Range of Rebars                            |        | 1042           | 1040          | 416           | 416          |
| Quantity of Roving Stand                            |        | 1/300 groups   | 2/300 groups  | 1/150 groups  | 2/150 groups |
|   | Length | 6000mm         | 6000mm        | 3000mm        | 3000mm       |
| Roving Stand Dimensions                             | Width  | 1000mm         | 1000mm        | 1000mm        | 1000mm       |
|   | Height | 2750mm         | 2750mm        | 2750mm        | 2750mm       |
| Capacity of Resin Impregnation                      | Tank   | 30kg           | 20kg*2        | 40kg          | 40kg*2       |
| Production Speed                                    |        | 3m/min         | 5m/min        | 10m/min       | 10m/min      |
| Winding Power (kw)                                  |        | 1.1kw+0.75kwX2 | 2.2kw         | 2.2kwX2       | 2.2kwX4      |
|   | Length | 3730mm         | 3730mm        | 3000mm        | 3000mm       |
| Dimensions of the Winding &<br>Impregnation Section | Width  | 1100mm         | 1100mm        | 1100mm        | 1100mm       |
|   | Height | 1850mm         | 1850mm        | 1500mm        | 1500mm       |
| Temperature Control Range                           |        | 0~250°C        | 0~250°C       | 0~250°C       | 0~250°C      |
| Temperature Accuracy                                |        | ±3°C           | ±3°C          | ±3°C          | ±3°C         |
| Heating Power                                       |        | 12kw           | 24kw          | 24kw          | 24kw         |
|   | Length | 11200mm        | 11200mm       | 9430mm        | 9430mm       |
| Heating Section Dimensions                          | Width  | 1100mm         | 1100mm        | 1100mm        | 1100mm       |
|   | Height | 1850mm         | 1850mm        | 1850mm        | 1850mm       |
| Cooling Method                                      |        | water cooling  | water cooling | water cooling | water coolin |
| Cooling Power (kw)                                  |        | 1.1kw          | 1.1kw         | 1.1kw         | 1.1kw        |
|   | Length | 3000mm         | 3000mm        | 2400mm        | 2400mm       |
| Cooling Section Dimensions                          | Width  | 1100mm         | 1100mm        | 1100mm        | 1100mm       |
|   | Height | 1200mm         | 1200mm        | 1200mm        | 1200mm       |
|   | Length | 2000mm         | 2000mm        | 1500mm        | 1500mm       |
| Traction Support Range                              | Width  | 200mm          | 160mm         | 160mm         | 160mm        |
|   | Height | 100mm          | 100mm         | 100mm         | 100mm        |
| Traction Power (kw)                                 |        | 0.75kwX2       | 0.75kwX4      | 0.75kwX4      | 0.75kwX4     |
|   | Length | 2500mm         | 2500mm        | 2000mm        | 2000mm       |
| Traction Section Dimensions                         | Width  | 1100mm         | 1100mm        | 1100mm        | 1100mm       |
|   | Height | 1850mm         | 1850mm        | 1850mm        | 1850mm       |
| Cutting Range                                       | Width  | 100mm          | 100mm         | 160mm         | 160mm        |
|   | Height | 75mm           | 75mm          | 75mm          | 75mm         |
| Cutting Power (kw)                                  |        | 2.2kw          | 2.2kwX2       | 2.2kwX2       | 2.2kwX2      |
|   | Length | 2500mm         | 2500mm        | 2500mm        | 2500mm       |
| Cutting Section Dimentsions                         | Width  | 1100mm         | 1100mm        | 1100mm        | 1100mm       |
|   | Height | 1850mm         | 1850mm        | 1500mm        | 1500mm       |

## **GFRP REBAR PRODUCTION MACHINE**

#### MAIN FEATURES:

- Assembled E glass roving creel stand, equipped with E glass roving tensioning device.
- Immersion pressure E glass roving pneumatic control, simple and convenient.
- The winding part is frequency controlled, which is synchronized with the traction machine in real time.
- The 6 temperature zones of the heating oven are precisely controlled by the temperature control meter.
- The rewinding device can be added or not according to the production process.
- The product adopts water cooling to reduce the temperature, and the cooling speed is fast.
- The crawler type traction machine, frequency conversion control, stable operation.
- The winding and sandblasting devices can be added according to the product process requirements.





#### PAGE GFRP REBAR PRODUCTION MACHINE

#### **08**

# **HYDRAULIC PULTRUSION MACHINE**











#### MAIN FEATURES:

- The whole machine adopts brand PLC control, which is stable and reliable.
- it easier to control the pultrusion process.
- The traction control mode includes single gantry reciprocating, double-action gantry reciprocating and double gantry reciprocating alternately.
- stable and the digital display is accurate.
- When the traction force is large, the alternating gantry has no obvious jerking.

| Model                |                          | ZS-Y10A     | ZS-Y20A     | ZS-Y30A     | ZS-Y50A     | ZS-Y100A     |
|----------------------|--------------------------|-------------|-------------|-------------|-------------|--------------|
| Traction             |                          | 100kN       | 200kN       | 300kN       | 500kN       | 1000kN       |
| Clamping Force       |                          | 125kN       | 250kN       | 490kN       | 630kN       | 1500kN       |
| Holding Zone         | Length                   | 600mm       | 800mm       | 800mm       | 900mm       | 1200mm       |
|                      | Width                    | 600mm       | 800mm       | 1000mm      | 1000mm      | 1500mm       |
|                      | Height                   | 150mm       | 300mm       | 400mm       | 400mm       | 500mm        |
| Motor Power (kw)     |                          | 3.7X3       | 5.5X3       | 7.5X3       | 11X3        | 18.5X3       |
| Temperature Range    |                          | 0~250°C     | 0~250°C     | 0~250°C     | 0~250°C     | 0~250°C      |
| Temperature Accuracy |                          | ±1°C        | ±1°C        | ±1°C        | ±1°C        | ±1°C         |
| Heating Power (kw)   |                          | 24kW/6 area | 36kW/6 area | 48kW/6 area | 72kW/6 area | 120kW/6 area |
| Total Power (kw)     |                          | 39kW        | 56kW        | 72kW        | 107kW       | 180kW        |
|                      | Length                   | 11000mm     | 12500mm     | 12500mm     | 12700mm     | 12900mm      |
| External Dimensions  | Width                    | 1050mm      | 1200mm      | 1400mm      | 1400mm      | 1900mm       |
|                      | Height(Traction Section) | 1400mm      | 2200mm      | 2200mm      | 2250mm      | 2500mm       |
| Overall weight (kg)  |                          | 4800kg      | 8200kg      | 9300kg      | 9900kg      | 13000kg      |

#### 10

• Temperature control adopts high-precision temperature control meter, which is convenient for adjustment and maintenance, and the six-zone control current is displayed in real time.

• The system is equipped with environmental temperature and humidity detection sensors, which can monitor and record environmental temperature and humidity in real time, making

• The traction speed can be adjusted infinitely through the knob, and the traction operation is

### **QUALIFICATION HONOR**

Ensure the stability and reliability of products, and continuously improve market competitiveness. All kinds of qualifications and certificates are complete, the core competitiveness of products is higher, the quality is reliable, the quality is excellent, and it is more at ease to use!





**ISO 14001** Environmental management system certificate



**ISO 45001** Occupational health and safety management system certificate



ISO 9001 Quality management system certificate

# **CORPORATE PURPOSE**

#### 

Attitude determines height, and customer satisfaction is our satisfaction.


#### 

Quality determines survival, and customer requirements are our requirements.

#### 

Details determine success or failure, and customer success is our success. Everything is centered on the customer, correct attitude, ensure quality, and pay attention to details!





PAGE CORPORATE PURPOSE







**d** www.frpzs.com

+86 153 0373 5673

ĭ jessica@frpzs.com

**#** www.frpzs.com

Online chat nov

# **SERVICE COMMITMENT**

Zhongsheng Composite material to fulfill the gold medal service commitment: from pre-sale to after-sales, we will spare no effort to provide you with a total solution and one-stop service

### **Service Process**

Zhongsheng composite is oriented to customer interests, tailor-made solutions, careful and sincere, and boundless service

| 01 | Communication consultation |
|----|----------------------------|
| 02 | Technical Exchange         |
| 03 | Scheme design              |
| 04 | Ordersigning               |
| 05 | Processing and production  |
| 06 | Quality inspection         |
| 07 | Regularfollow-up           |
| 08 | Supply and maintenance     |
|    |                            |



### CU One serv

#### 1 TO 1 EXCLUSIVE CUSTOMER SERVICE

One-on-one customized services to provide you with For personalized advice and support.



#### 7\*24 QUICK RESPONSE

We are online around the clock and at all times, responding promptly to provide you with rational solutions.



#### PROFESSIONAL TECHNICAL GUIDANCE

Professional technical team provides you with high-quality pre-sales and after-sales technical support



#### PRODUCT QUALITY ASSURANCE

Strict quality management methods to provide you with better products



#### EXPRESS DIRECT SERVICE

For your urgent needs, we provide you with quick solutions.



#### PRODUCT WARRANTY SERVICE

Customized product warranty services give you peace of mind



PAGE ENTERPRISE SERVICE

